e-Poster No. P2498

22nd World Congress of Dermatology, Seoul 2011

QUALITY OF LIFE AMONG ADULT PATIENTS WITH PSORIASIS

A study using data from the Malaysian Psoriasis Registry

Choong-Chor Chang¹, Felix Boon-bin Yap¹, Hemandas Belani Gangaram², Roshidah Baba¹

¹Department of Dermatology, Hospital Kuala Lumpur, Malaysia,

²Department of Dermatology, Prince Court Medical Centre, Malaysia







Introduction

- Psoriasis is an immune mediated multisystem disease which runs a chronic debilitating course
- It causes profound physical and psychosocial impact, hence reducing the quality of life (QoL) of patients
- Previous studies showed that the impact on QoL may be affected by various factors in addition to the extent and severity of lesions of psoriasis

Objectives

 To determine the QoL among adult patients with various clinical types of psoriasis in Malaysia

2. To investigate various sociodemographic and clinical factors affecting the QoL impairment in patients with psoriasis

Methodology

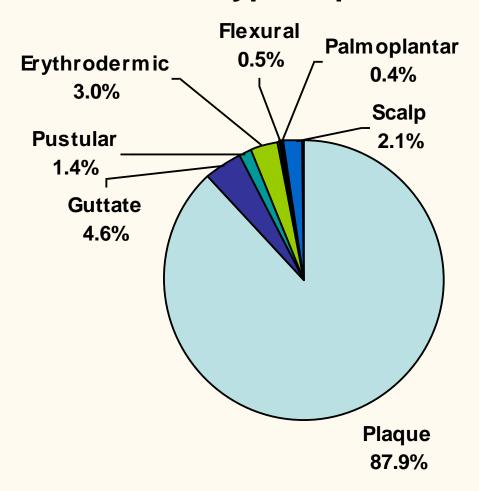
- Cross-sectional analysis
- Data from the Malaysian Psoriasis Registry
- Adult patients aged 18 years and above
- 16 dermatology centres in Malaysia
- Study period: October 2007 to December 2009
- Quality of life was evaluated using the Dermatology Life Quality Index (DLQI)
- Statistical analysis using SPSS[®] v12
 - Independent t-test / Mann Whitney U test

Patient characteristics

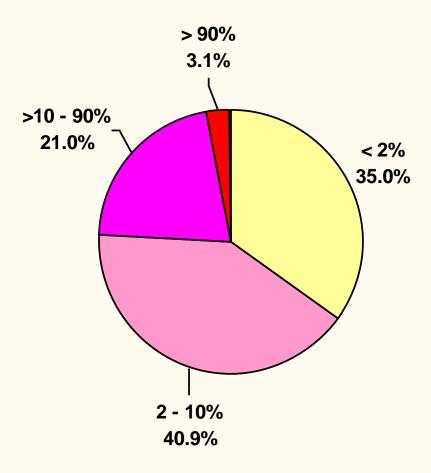
- A total of 3,554 adult psoriasis patients were included
- Gender:
 - Male 57.5%, female 42.5%
- Age:
 - Mean age: 46.1 ± 15.3 years
 - Age range: 18 to 97 years
- Ethnicity:
 - Malay 47.2%, Chinese 25.8%, Indian 17.4%, others 9.4%

Clinical characteristics

Clinical type of psoriasis



% body surface area involved

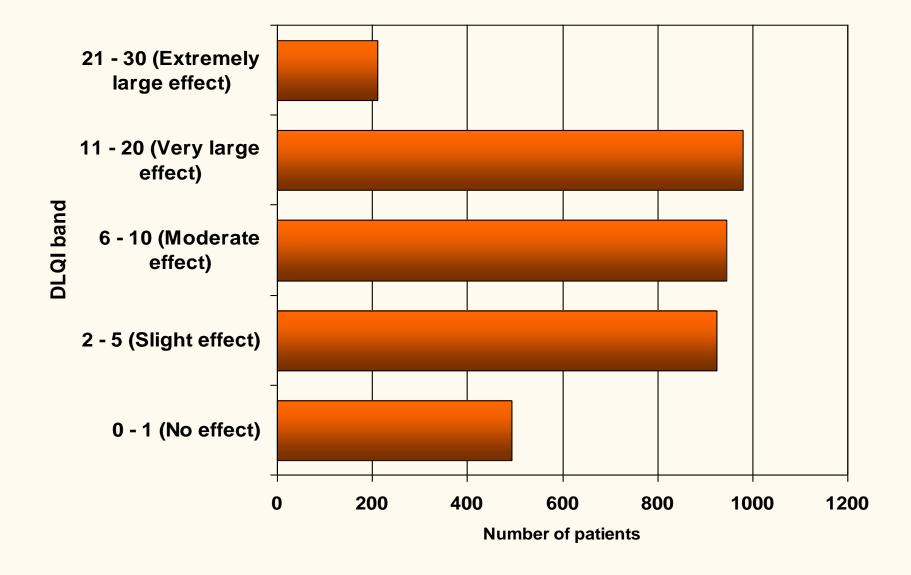


Clinical characteristics

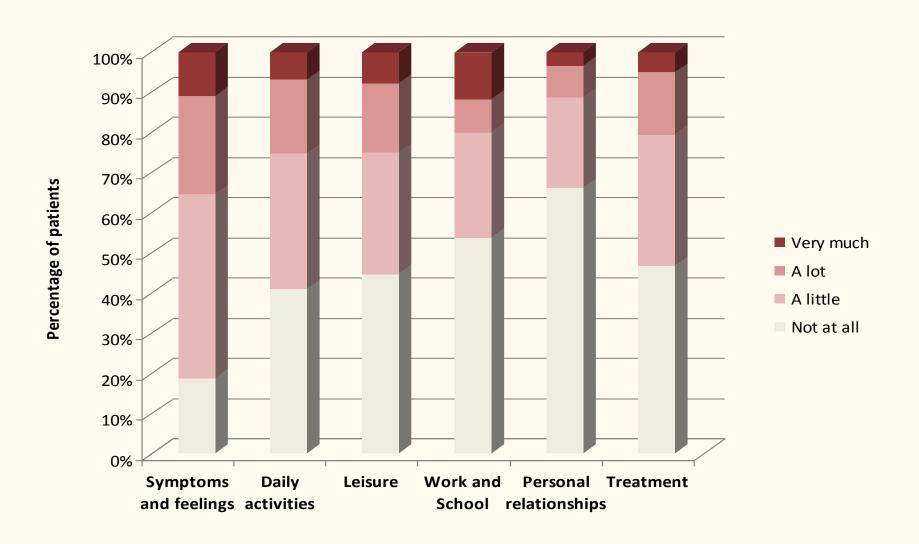
- Age of onset: mean 35.6 years (range 0 to 85)
 - below 40 years (type 1 psoriasis)63.6%
 - 40 years and above (type 2 psoriasis)36.4%
- Mean duration of psoriasis: 10.5 ± 9.9 years
- Psoriatic arthropathy present in 17.2%
- Psoriatic nail disease present in 62.5%

Mean DLQI score: 8.50 ± 6.47

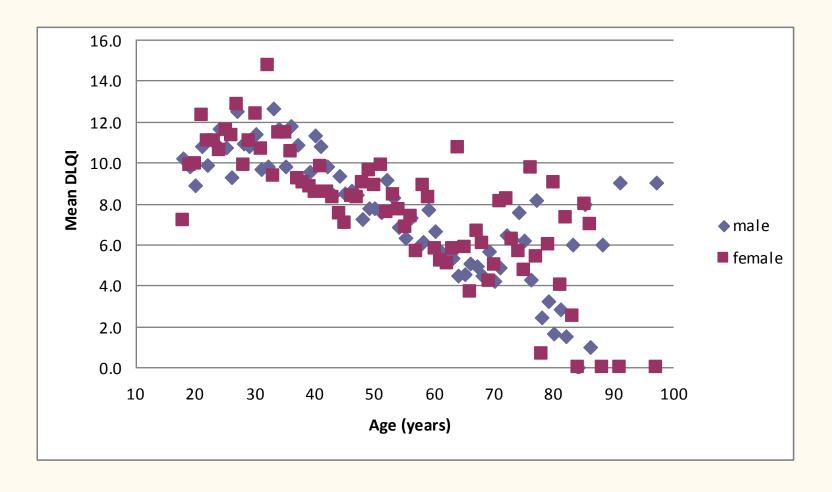
Degree of QoL impairment due to psoriasis



Aspects of QoL affected by psoriasis

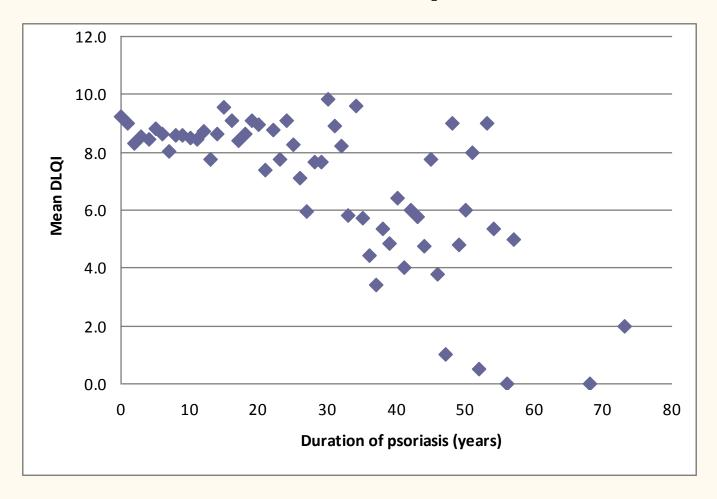


Relationship between DLQI score and age



Weak inverse correlation between DLQI score and the age of patient (Spearman's rho r=-0.306, p<0.001)

Relationship between DLQI score and duration of psoriasis



Correlation between DLQI score and the duration of psoriasis: Spearman's rho r=-0.063, p<0.001

Factors affecting QoL impairment

Factor		Mean DLQI score	P value
Gender	Male	8.15	p<0.001
	Female	8.97	
Age of onset of psoriasis	Below 40 years	9.56	p<0.001
	40 years and above	6.64	
Clinical type	Plaque	8.47	
	Guttate	9.33	Erythrodermic vs
	Pustular	9.25	non- erythrodermic
	Erythrodermic	11.45	p<0.001
	Palmoplantar	5.53	•
	Flexural	5.00	
	Scalp only	6.11	
Extent of psoriasis (% of body surface area involved)	≤ 10%	7.29	p<0.001
	> 10%	11.40	

Factors affecting QoL impairment

Factor		Mean DLQI score	P value
Scalp lesions	Mild	7.06	p<0.001
	Moderate to severe	8.89	
Face lesions	Mild	7.13	p<0.001
	Moderate to severe	10.03	
Psoriatic arthropathy	No	8.14	p<0.001
	Yes	10.19	
Psoriatic nail disease	No	8.12	p=0.011
	Yes	8.70	
Any comorbidities	No	9.17	p<0.001
	Yes	7.54	

- Assessment of QoL is a patient-oriented means of measuring disease severity and impact
- QoL measure is increasingly being used in guiding clinical management decisions and evaluating efficacy of treatment
- Dermatology Life Quality Index (DLQI) which consists of a patient-administered 10-item questionnaire, is a well validated, practical and easy to use dermatology-specific instrument

 Mean DLQI score of psoriasis patients in this study was similar to those reported in previous studies in other countries

Studies of QoL in psoriasis	N	Mean DLQI score
This study (Malaysia)	3,554	8.5 ± 6.5
Schoffski, 2007 (Germany)	184	10.6
Azzotti, 2003 (Italy)	758	8.7 ± 6.0
Finlay, 1994 (Cardiff, UK)	52	8.9 ± 6.3

 QoL impairment due to psoriasis is comparable to other common chronic skin diseases

Skin Disease	Mean DLQI score	
Atopic eczema*	11.0	
Psoriasis (this study)	8.5	
Chronic urticaria*	8.4	
Acne vulgaris#	4.1	
Vitiligo*	3.5	

^{*}Chee S & Murrell D, J Am Acad Dermatol 2009; 60 (3 Suppl 1): AB94 *Yap FBB 2010 (Unpublished)

- In this study, 60% of patients had DLQI score of >5 indicating moderate to severe QoL impairment
- The most severely affected aspect of DLQI was "symptoms and feelings", followed by "daily activities", "leisure" and "treatment"
- Similar to most previous studies, female patients had slightly higher impact of QoL
- Older patients and those who had longer duration of disease had less QoL impairment probably due to improved coping skills and greater acceptance

- Patients who had earlier disease onset (type 1 psoriasis) tend to have more severe disease and greater QoL impairment
- Significantly worse QoL was found in patients who had erythrodermic psoriasis, larger extent of body surface involvement (>10%), psoriatic arthropathy or nail disease
- Pustular psoriasis, though often acutely severe, did not seem to cause much more QoL impairment
- Having moderate to severe lesions on the scalp or face was also associated with a worse QoL most likely linked to cosmetic disfigurement
- Presence of comorbidities did not seem to have additional impact on QoL

Conclusion

 The impact of psoriasis on QoL among adult Malaysian psoriasis patients is affected by various demographic and clinical factors

 Hence, in addition to disease severity measure, assessment of QoL is essential in providing individualised optimal therapy for patients with psoriasis

Strengths & Limitations

Strengths:

- Large sample size
- Registry data include entire range of patients
- Less selection bias

Limitations:

- Potential confounders and interactions among variables were not studied
- Some important factors might not have been included
- Limitations of QoL instrument used: DLQI may not capture certain aspects of QoL

Acknowledgement

We would like to thank the following for their contribution and support:

- The Director General of Health, Ministry of Health, Malaysia
- Patients, doctors and staff of all the participating dermatologic centres
- Clinical Research Centre, Ministry of Health, Malaysia
- Ms Noor Addillah bt Shueef, Registry Manager of the National Dermatology Registry
- Ms Premaa Supramaniam, Statistician of the Clinical Research Centre, Ministry of Health, Malaysia
- Professor A. Y. Finlay (Cardiff, UK) for granting permission to use the DLQI

References

- 1. Finlay AY, Khan GK. Dermatology Life Quality Index (DLQI) a simple practical measure for routine clinical use. Clin Exp Dermatol 1994; 19: 210–16.
- 2. Gupta MA, Gupta AK. Age and gender differences in the impact of psoriasis on quality of life. Int J Dermatol 1995; 34:700–3
- 3. Krueger G, Koo J, Lebwohl M et al. The impact of psoriasis on quality of life: results of a 1998 National Psoriasis Foundation patient-membership survey. Arch Dermatol 2001; 137: 280–4.
- 4. Zachariae R, Zachariae H, Blomqvist K, et al. Quality of life in 6497 Nordic patients with psoriasis. Br J Dermatol 2002; 146:1006–16
- 5. Gelfand JM, Feldman SR, Stern RS et al. Determinants of quality of life in patients with psoriasis: a study from the US population. J Am Acad Dermatol 2004; 51: 704–8.
- 6. Sampogna F, Tabolli S, Soderfeldt B, *et al.* Measuring quality of life of patients with different clinical types of psoriasis using the SF-36. Br J Dermatol 2006; 154: 844–849.
- 7. Unaeze J, Nijsten T, Murphy A, *et al.* Impact of psoriasis on Health-Related Quality of Life decreases over time: an 11-year prospective study. J Invest Dermatol 2006; 126: 1480-89.
- 8. Schöffski O, Augustin M, Prinz J, *et al.* Costs and quality of life in patients with moderate to severe plaque-type psoriasis in Germany: A multi-center study. JDDG 2007;5:209–218

Conflict of interest: None declared